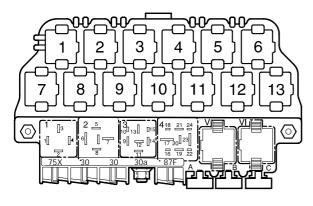
Heated seats

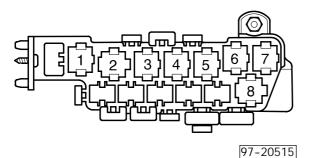
from October 2000

Deviate relay location and fuseplacements as well as the locations of multiple connectors see section " component locations".



Relay location on the thirteen position auxiliary relay panel, above relay panel:

97-20676

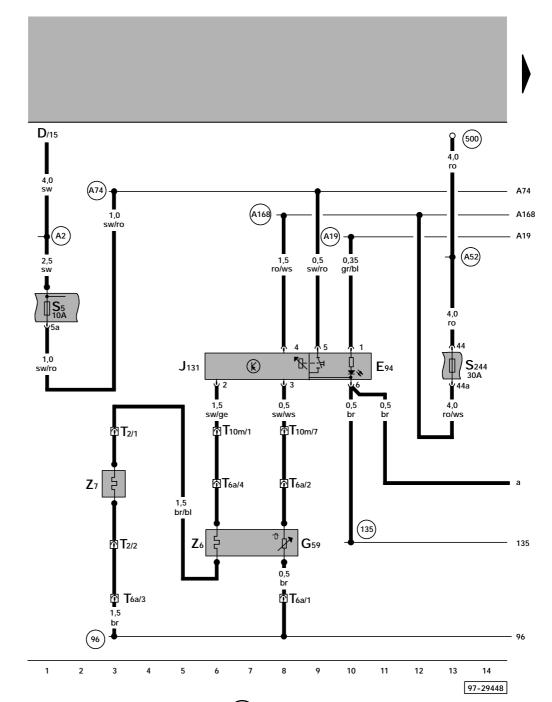


Relay panel:

Relay location on the eight position auxiliary relay panel, behind relay panel:

Fuse colors 30 A - green 25 A - white 20 A - yellow 15 A - blue

10 A - red 7,5 A - brown 5 A - beige Note: Number in parentheses indicates production control number stamped on relay housing.



ws = white sw = black ro = red br = brown gn = green bl = blue gr = grey li = lilac

ge = yellow or = orange

D - Ignition/Starter Switch

E94 - Adjuster for heated driver's seat

G59 - Driver's Heated Seat Temperature Sensor

J131 - Driver's Heated Seat Control Module

S5 - Fuse

S244 - Fuse in fuse holder

T2 - Double Connector, under Driver's Heated Seat

T6a - 6-Pin Connector, green

T10m - 10-Pin Connector, brown, connector station, A-pillar, right

Z6 - Driver's Seat Heating ElementZ7 - Driver's Backrest Heating Element

96 - Ground connection -1-, in heated seats wiring harness

135) - Ground connection -2-, in instrument panel wiring harness

500) - Threaded connection -1-(30) on the relay plate

A2) - plus connection (15), in instrument panel wiring harness

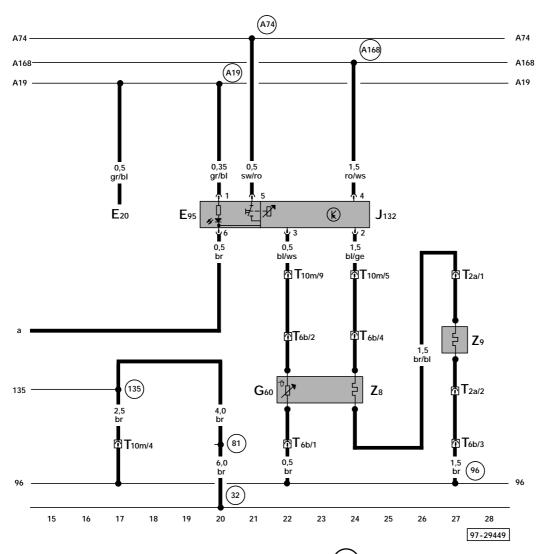
419) - wire connection (58d), in instrument panel wiring harness

52) - Plus Connection 2 (30) (in instrument panel wiring harness)

- Connector (15a - fuse 5) in instrument panel wiring harness

A168) - Plus Connection 4 (30a) (in instrument panel wiring harness)





sw = black ro = red br = brown gn = green bl = blue

ws = white

bl = blue gr = grey li = lilac

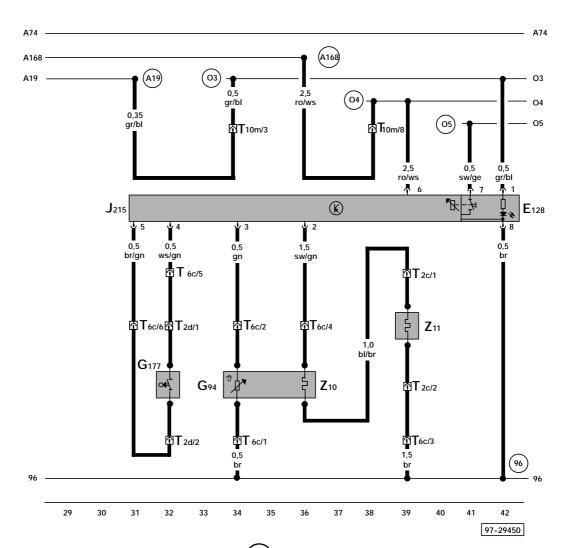
ge = yellow or = orange

- E20 Instrument Panel Light Dimmer Switch
- E95 Adjuster for heated passenger seat
- G60 Passenger's Heated Seat Temperature Sensor
- J132 Passenger's Heated Seat Control Module
- T2a Double Connector, under Passenger's Heated Seat
- T6b 6-Pin Connector, green
- T10m 10-Pin Connector, brown, connector station, A-pillar, right
- Z8 Passenger's Seat Heating Element
- Z9 Passenger's Backrest Heating Element

-) Ground connection, behind instrument panel, left
- 81) Ground connection -1-, in instrument panel wiring harness
- Ground connection -1-, in heated seats wiring harness
- (135) Ground connection -2-, in instrument panel wiring harness
- (A19) wire connection (58d), in instrument panel wiring harness
- A74) Connector (15a fuse 5) in instrument panel wiring harness
- 168) Plus Connection 4 (30a) (in instrument panel wiring harness)

32





sw = black ro = red br = brown gn = green bl = blue gr = grey li = lilac ge = yellow or = orange

ws = white

E128 - Left Rear Heated Seat Regulating Switch

G94 - Left Rear Heated Seat Temperature Sensor

G177 - Sensor for occupied sensor seat, rear driver side

J215 - Left Rear Heated Seat Control Module

T2c - Double ConnectorT2d - Double ConnectorT6c - 6-Pin connector, green

T10m - 10-Pin Connector, brown, connector station, A-pillar, right

Z10 - Left Rear Seat Heating Element

Z11 - Left Rear Backrest Heating Element

 Ground connection -1-, in heated seats wiring harness

A19) - wire connection (58d), in instrument panel wiring harness

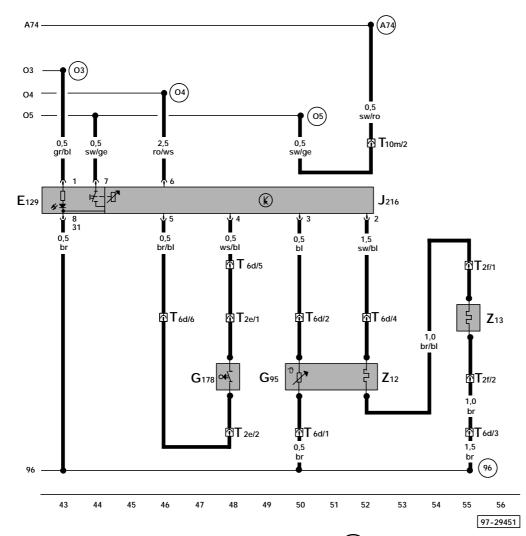
Plus Connection 4 (30a) (in instrument panel wiring harness)

O3) - plus connection (58b), in heated seats wiring harness

O4) - plus connection (30 as), in heated seats wiring harness

O5) - wire connection -1- (15a), in heated seats wiring harness





ws = white sw = black ro = red br = brown gn = green bl = blue gr = grey li = lilac ge = yellow or = orange

E129 - Right Rear Heated Seat Regulating Switch

G95 - Left Rear Heated Seat Temperature Sensor

G178 - Sensor for occupied seat, rear, passenger side

J216 - Right Rear Heated Seat Control Module

T2e - Double Connector T2f - Double Connector

T6d - 6-Pin Connector, green

T10m - 10-Pin Connector, brown, connector station,

A-pillar, right

Z12 - Right Rear Seat Heating ElementZ13 - Right Rear Backrest Heating Element

- Ground connection -1-, in heated seats wiring harness

74) - Connector (15a - fuse 5) in instrument panel wiring harness

og) - plus connection (58b), in heated seats wiring harness

O4) - plus connection (30 as), in heated seats wiring harness

) - wire connection -1- (15a), in heated seats wiring harness