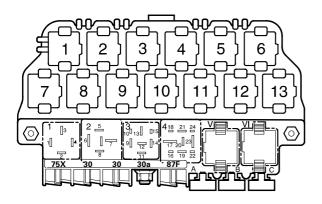
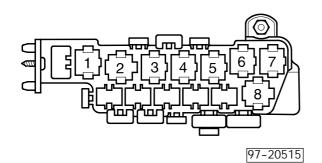
Anti-lock brake system (ABS) with electronic differential lock (EDL) and anti-slip regulation (ASR), front wheel drive only

from September 1997

Deviate relay location and fuseplacements as well as the locations of multiple connectors see section "component locations".



97-20676



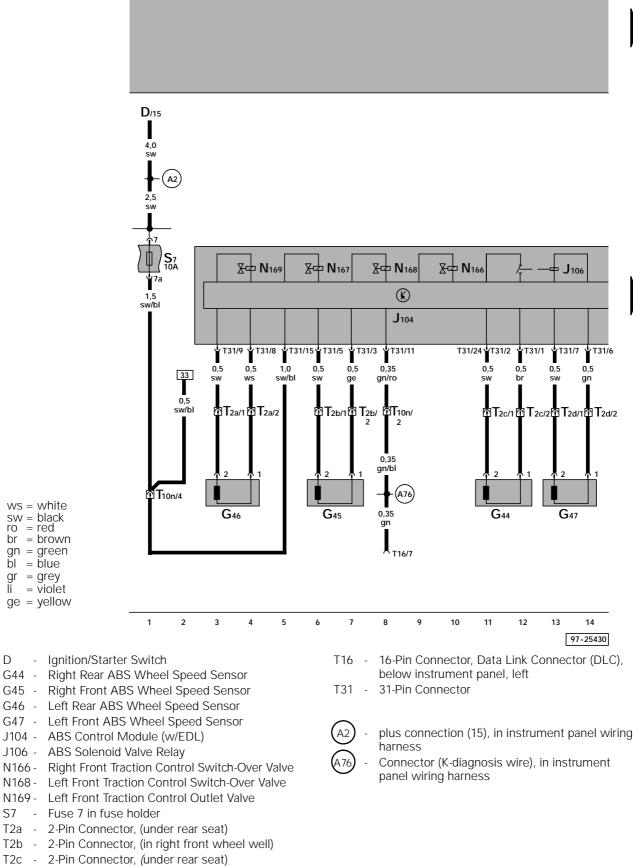
Fuse colors

30 A - green 25 A - white 20 A - yellow 15 A - blue 10 A - red 7,5 A - brown 5 A - beige

Edition 06/99 USA.5062.09.21 Relay location on the thirteenfold auxiliary relay panel, above relay panel:

Relay panel:

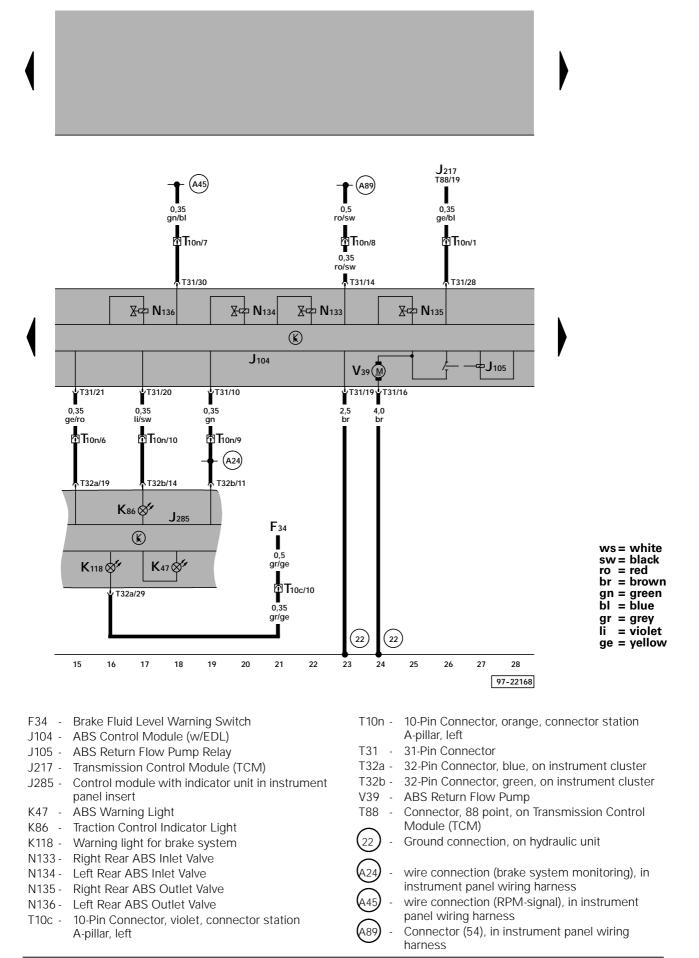
Relay location on the eightfold auxiliary relay panel, behind relay panel:



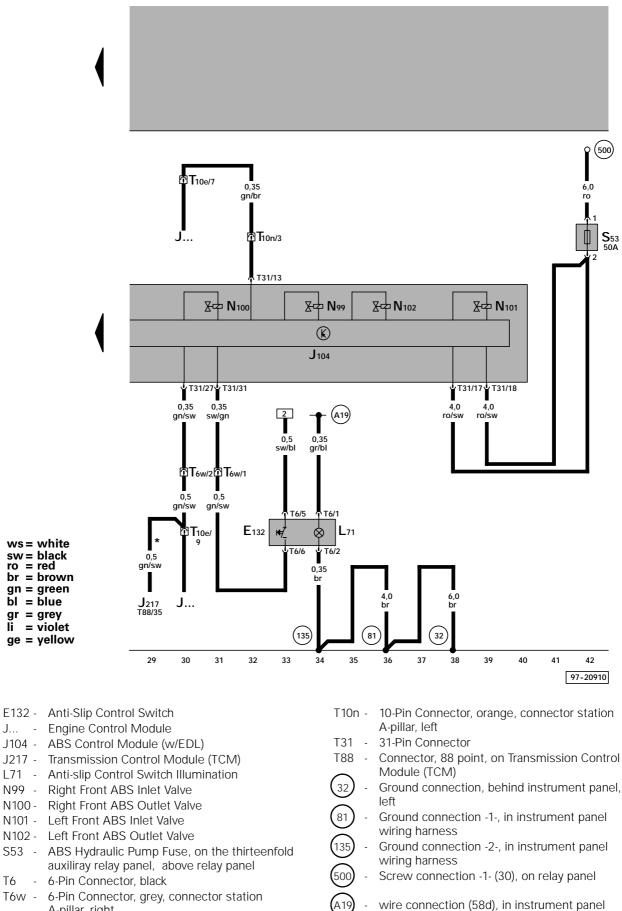
- T2d 2-Pin Connector, (in left front wheel well)
- T10n 10-Pin Connector, orange, connector station A-pillar, left
- ABS control module (with EDL), ABS wheel speed sensors

Edition 06/99 USA.5062.09.21

Passat



Edition 12/97 USA.5062.03.21 ABS control module (with EDL), ABS return flow pump, ABS warning light, traction control indicator light, Warning light for brake system



- T6w 6-Pin Connector, grey, connector station A-pillar, right
- 10-Pin Connector, yellow, on protective housing T10e for control module, in engine compartment, left
- ABS control module (with EDL), anti-slip control switch

wiring harness

automatic transmission only

*